Banshee Excel Lite CHX/CHL Sounder Beacons

The Banshee Excel Lite™ combines the aesthetics and performance of the Excel Sounder with either a very bright and efficient Xenon Beacon (CHX model) or a low-current LED Beacon (CHL model).

The sounder is fitted with a professional capsule driven horn and comes with 32 user-selectable tones incorporating low frequencies, high frequencies, European, American and Australian norms and all industry-standard frequency patterns.

Manufactured in flame retardant polymer, the units are available in a choice of base colours and up to 5 different lens colours, making it suitable for a range of fire and security dual notification applications as well as DDA-compliant installations. All models use the push and twist bayonet fitting BansheeMT base.

Tested and approved to EN 54 Part 3, the Banshee Excel Lite™ boasts leading acoustics, aesthetically pleasing design and low power consumption. The units are designed for ease of installation and are complemented by a wide selection of accessories to suit all applications.



















Features

- Available with either Xenon or LED Beacon with a red or white body
- Choice of lens colours
 (CHX: Red, Clear, Amber, Blue, Green / CHL: Red, Clear)
- Sounder has 32 user-selectable tones industry standard compatible
- Very low current consumption
- EN 54-3 tested and fully approved in accordance with CPR
- VdS approved
- Easy to install with side and rear cable entry
- Robust 'two in two out' 2.5 mm2 terminals
- Choice of three volume levels
- Rated to IP66 or IP45
- Uses same bases as BansheeMT simple push and twist bayonet
- mounting with locking screw
- Extensive family of accessories for a wide range of applications
- Recyclable



Specification

Operating Voltage (Vdc):	9-30
Operating Voltage EN 54-3 (Vdc):	24 (20 -28)
Tone Current Consumption (mA):	See Sound Output Table
Sound Output (dBA Typ @ I m):	See Sound Output Table
Tones Available:	See Sound Output Table
Flash Current Consumption (mA):	
- @24 Vdc	40 (CHX), 16 (CHL)
- @12 Vdc	90 (CHX), 12 (CHL)
Light Output Rating (Cd):	TBC
Flash Rate (Per Second):	I
Body Colours:	Red or White
Temperature Range (Deg C):	-15 to +40 (CHX)
	-20 to +70 (CHL)
Volume Control:	High, Medium (-10 dBA)
	Low (-20 dBA)
Environment Category / IP Rating:	Type A/IP45 Std Base
	Type B/IP66 Deep Base

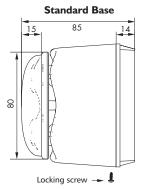
[‡]Flash current consumption is additional to sounder tone current All units meet minimum requirements of IP21C Shallow Base and IP33C Deep Base in accordance with EN 54-3

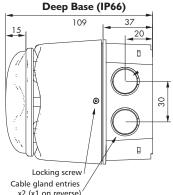


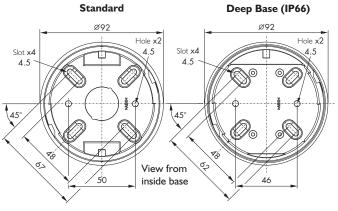
Installation

Banshee Excel Lite™ CHX/CHL Sounder Beacon

Banshee Excel[™] Common Base







*Sound Output Table & Tone Specification

No.	DIL SW	Description	Frequency and timing	2nd	(12	,	`	1V)	
NO.	12345	Description	Frequency and timing		dE	dBA		dBA	
1	00000	Banshee Buzz LF	800Hz to 950Hz swept at 120Hz	4	94	6	100	-10	
2	10000	Banshee Fast Sweep LF*	800Hz to 950Hz swept at 9Hz	4	94	6	100	-1	
3	01000	Banshee Slow Sweep LF	800Hz to 950Hz swept at 3Hz	4	94	6	100	-1	
4	11000	Banshee Continuous LF	Continuous at 900Hz	4	94	6	100	-1	
5	00100	Banshee Fast Sweep LF (New)	830Hz to 970Hz swept at 9Hz	4	93	6	100	-1	
6	10100	Medium Sweep LF*	800Hz to 970Hz swept at 1Hz	7	94	6	100	- 1	
7	01100	Continuous LF	Continuous at 950Hz	7	94	6	99	ı	
8	11100	Back Up Alarm LF	Intermittent at 950Hz I sec on, I sec off	4	93	6	99	ı	
9	00010	Alternate LF	Alternating 800Hz/1000Hz at 1Hz	4	94	6	100	ı	
10	10010	Medium Sweep LF	800Hz to 1000Hz swept at 0.5 secs	4	94	6	100	ī	
П	01010	Alternate LF	Alternating Tones 800/950 at 3Hz	4	94	6	101	П	
12	11010	Banshee Buzz HF	2400Hz to 2900Hz at 120Hz	15	102	16	109	3	
13	00110	Banshee Fast Sweep HF	2400Hz to 2900Hz at 9Hz	15	103	17	110	3	
14	10110	Banshee Slow Sweep HF	2400Hz to 2900Hz at 3Hz	15	103	17	110	-	
15	01110	Banshee Continuous HF	Continuous 2900Hz*	15	103	19	109	1	
16	11110	Banshee Fast Sweep HF (New)	2450Hz to 3100Hz swept at 9Hz	15	103	18	109	3	
17	00001	Back Up Alarm HF	Intermittent at 2900Hz I sec on, I sec off*	15	103	18	109	3	
18	10001	Alternate HF	Alternating Tones 2400/2900 at 3Hz	15	104	17	110	3	
19	01001	Slow Whoop*	500hz rising to 1200hz over 3.5 secs, silence 0.5 sec	4	95	6	101		
20	11001	Din Tone (DK)*	1200Hz falling to 500Hz over 1 sec, silence 10mS, repeat	4	93	5	100	ı	
21	00101	French Fire Sound*	554Hz for 100mS and 440Hz for 400mS	4	90	4	96	Г	
22	10101	Australian Alert Signal	420Hz repeating 0.625 sec on, 0.625 sec off	4	89	3	94		
23	01101	Australian Evacuation Signal	500Hz to 1200Hz sweeping, 3.75 secs on, 0.25 secs off	4	95	6	101	ı	
24	11101	US Temporal Tone LF	950Hz for 0.5 sec on. 0.5 sec off for 3 phases, silence for 1.5 secs and repeat	4	93	5	99	П	
25	00011	US Temporal Tone HF	2900Hz for 0.5 sec on. 0.5 sec off for 3 phases, silence for 1.5 secs and repeat	15	103	13	109	2	
26	10011	Swedish Tone (Fire)	Intermittent 660Hz 150mS on, 150mS off	26	90	3	96	Γ	
27	01011	Swedish Tone (All Clear)	Continuous 660Hz	27	91	5	97	Γ	
28	11011	ISO8201 LF	Intermittent 970Hz 500mS on, 500mS off	28	90	5	96	П	
29	00111	ISO8201 HF	Intermittent 2900Hz 500mS on, 500mS off*	29	103	13	109	1	
30	10111	BT Banshee (FPI063.1)	Yodel 800Hz/1000Hz, 0.25sec each frequency	31	94	6	100	Γ	
3 I	0	BT Banshee (FPI063.1)	Continuous I 000Hz	31	88	6	94	Г	
32	11111	Bell Tone	Bell Tone	32	94	12	99	1	

Notes: *Tones highlighted in bold are approved under the Construction Product Directive; Sound output (dBA) and current (mA) values are typical.

Part Numbers - Spares & Accessories

8502700: Mains Pack - 110 Vac/230 Vac input 24 Vdc output
8502800: Cable Spacing Ring for Surface Wiring of sounder
8502900: Flush Mounting Ring - for Banshee Excel, Excel Lite
8503000: Combination bracket - for Sounders and Strobes

8503100: External Fixing Clip for Deep Base (avoids drilling base thus retaining IP66 rating)

BA87331/P: Deep Base - White, complete with 'O' Ring BA87341/P: Deep Base - Red, complete with 'O' Ring BA87351/P: Deep Base - Grey, complete with 'O' Ring

Part Numbers

(Model-Body Col/Lens Col/ Base)

958CHL1000: CHL-Red/Red/Std 958CHL1001: CHL-Red/Red/Deep 958CHL1100: CHL-Red/Clear/Std 958CHL1101: CHL-Red/Clear/Deep 958CHL1500: CHL-White/Red/Std 958CHL1501: CHL-White/Red/Deep 958CHL1600: CHL-White/Clear/Std 958CHL1601: CHL-White/Clear/Deep 958CHX1000: CHX-Red/Red/Std 958CHX1001: CHX-Red/Red/Deep 958CHX1100: CHX-Red/White/Std 958CHX1101: CHX-Red/White/Deep 958CHX1200: CHX-Red/Amber/Std 958CHX1201: CHX-Red/Amber/Deep 958CHX1300: CHX-Red/Blue/Std 958CHX1301: CHX-Red/Blue/Deep 958CHX1400: CHX-Red/Green/Std 958CHX1401: CHX-Red/Green/Deep 958CHX1500: CHX-White/Red/Std 958CHXI50I: CHX-White/Red/Deep 958CHX1600: CHX-White/Clear/Std 958CHX1601: CHX-White/Clear/Deep 958CHX1700: CHX-White/Amber/Std 958CHX1701: CHX-White/Amber/Deep 958CHX1800: CHX-White/Blue/Std 958CHX1801: CHX-White/Blue/Deep 958CHX1900: CHX-White/Green/Std 958CHX1901: CHX-White/Green/Deep



Cert/LPCB ref. 456



